
V35.Vario Clover / Clover Maxi



graphic files have to be prepared:


- 1:1 scale format TIFF(LZW) \checkmark \checkmark \checkmark ☑ CMYK DPI 120 ppi no bleeds \checkmark \checkmark no print marks \checkmark \checkmark no overprint attribute \checkmark \checkmark
 - flattened(no layers)

delete all cutout lines


check secure area

FILE NAMES SHOULD LOOK LIKE: SYSTEM NAME_FRONT/BACK_DIMENTIONS.tiff


☑ Guidelines contains: project line, shape line and secure line. All major elements should be inside secure line, but background and graphic should fill project line.




VARIO Clover outside X4 230x114 cm



VARIO Clover inside \mathbf{V} 225x114cm



VARIO Clover MAXI outside X4 300x114 cm



VARIO Clover MAXI inside X4 295x114 cm